
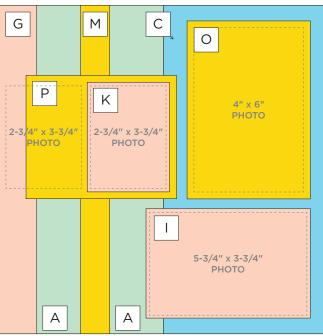


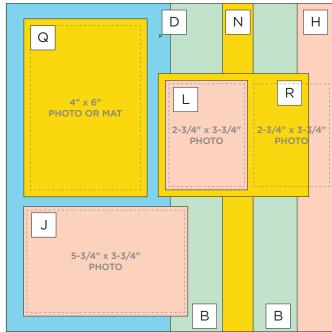
PROJECT RECIPE™

It's Fall, Y'all









Note: Sketch shown above is meant to correspond with the Cutting Guide. It does NOT represent specific designer papers.

INSTRUCTIONS

- Using the Diamond Arches Border Punch, punch then cut two borders from tone-on-tone paper #2.
- Using the 12-inch Trimmer, finish following Cutting Guides 1, 2,
 and 4 with cardstock, designer paper and tone-on-tone paper.
- To make the left side of your base, lay pieces A and C directly next to each other facedown on a flat surface so they meet edge to edge. Apply adhesive to welding piece E. Overlap and adhere piece E down the back seam of pieces A and C so that it joins them into a full 12" x 12" sheet.
- For the right side of your base, repeat the welding process by applying adhesive to welding piece F and adhering it to the backs of pieces B and D.
- Using the 12-inch Trimmer with the Scoring Blade, score 1-1/2" inches from the outer edges on pieces A and B and fold along the score line.
- Using the Repositionable Tape Runner, adhere border piece M behind the folded edge of piece A. Adhere border piece N behind the folded edge of piece B. Adhere both folded pieces down.
- Adhere piece G 1/2" behind A and piece H 1/2" behind B so that both sides of your spread are now a full 12" x 12" sheet.
- Using the Tape Runner, adhere the rest of the pieces following the sketch above.
- Adhere photos and journal as desired.
- Optional: Use a 4" x 6" mat on top of piece Q. Apply stickers or embellishments using Foam Squares to add dimension.

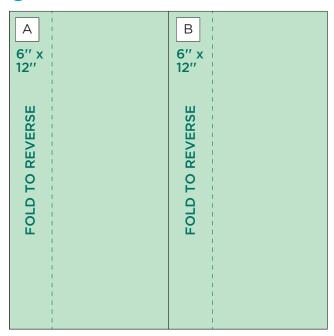


creative | PROJECT RECIPE™

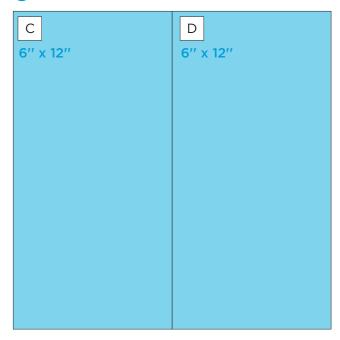
lt's Fall, Yall

CUTTING GUIDE: Make the following cuts on designer and tone-on-tone paper.

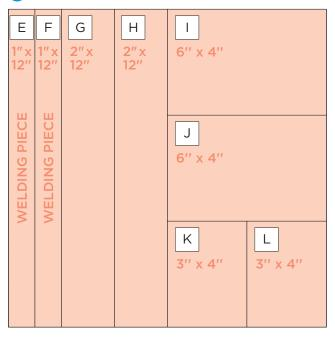
Designer Paper #1



Tone-on-Tone Paper #1



3 Rich Brown Cardstock



4 Tone-on-Tone Paper #2

М	N	0	Q
1-1/8" x 12"	1-1/8" x 12"	4-1/2" x 6-1/2"	4-1/2" x 6-1/2"
PUNCH THEN CUT	PUNCH THEN CUT	P 4-1/2" x 5-1/2"	R 4-1/2" x 5-1/2"

INGREDIENTS

#656686 12x12 Rich Brown Solid Cardstock

#659994 It's Fall, Y'all Designer Papers

#659995 It's Fall, Y'all Tone-on-Tone Papers (x2)

#656818 12-inch Trimmer

#657086 Scoring Blade

#648420 Tape Runner

#655443 Repositionable Tape Runner Refill

#659222 Diamond Arches Border Punch

OPTIONAL ADD-ONS

#659998 It's Fall, Y'all Stickers #659997 It's Fall, Y'all Embellishments #659996 It's Fall, Y'all Variety Mat Pack #655668 Brown Dual-Tip Pen #642045 Foam Squares

PHOTO SIZES

(1-2) 4" x 6"

(2) 5-3/4" x 3-3/4"

(4) 2-3/4" x 3-3/4"