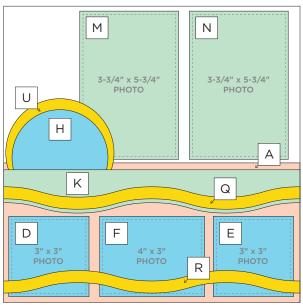


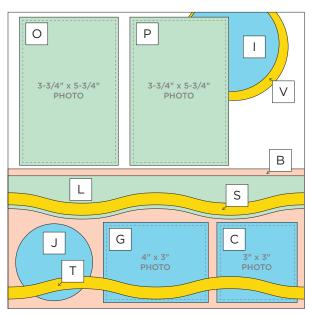
PROJECT RECIPE™

Serene Waters









Note: Sketch shown above is meant to correspond with the Cutting Guide. It does NOT represent specific designer papers.

INSTRUCTIONS

- Use two sheets of designer paper for your base.
- Using the 12-inch Trimmer, follow Cutting Guides 1 and 2 with tone-on-tone paper. Use the Rolling Sails Border Maker Cartridge with the Original Border Maker System to punch along one edge of pieces A and B.
- For circle pieces H and I, use the outside of the smallest CCS
 Circle Pattern with the Red Blade. For piece J, use the inside of
 the largest CCS Circle Pattern with the Green Blade.
- Using the Rolling Sails Border Maker Cartridge with the Original Border Maker System, punch one edge of the Blue Cardstock. With the sails facing to the right of the swell edge of the 12-inch Decorative Trimmer, and with the piece centered on the trimmer and the edge of the sailboats aligned at 1-3/4", cut the border from the cardstock to create piece K. Use the 12-inch Trimmer to cut a flat edge along the remaining cardstock. Repeat for piece L. Using the 12-inch Trimmer, finish following Cutting Guide 3 with cardstock.
- Optional: Follow Cutting Guide 4 with vellum paper. Use the 12-inch Decorative Trimmer to cut four 1/2" ribbons. For pieces U and V, use the outside of the smallest CCS Circle Pattern with the Blue Blade.
- Use the Tape Runner to adhere all pieces following the sketch above. Use the Repositionable Tape Runner Refill to adhere border pieces and the Vellum Tape Runner Refill to adhere the optional vellum pieces.
- · Adhere photos and journal as desired.
- Optional: Apply stickers and embellishments using Foam Squares to add dimension.

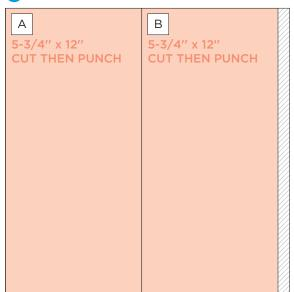


creative | PROJECT RECIPE™

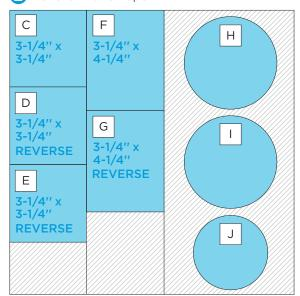
Sevene Maters

CUTTING GUIDE: Make the following cuts on designer paper and cardstock.

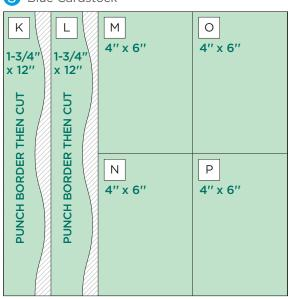
Tone-on-Tone Paper #1



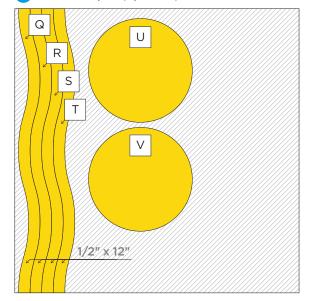
Tone-on-Tone Paper #2



3 Blue Cardstock



4 Vellum Paper (optional)



INGREDIENTS

#656505 12x12 Blue Solid Cardstock

#660722 Serene Waters Designer Papers (x2)

#660723 Serene Waters Tone-on-Tone Papers (x2)

#656818 12-inch Trimmer

#655547 12-inch Decorative Trimmer

#648420 Tape Runner

#655443 Repositionable Tape Runner Refill

#660660 Rolling Sails Border Maker Cartridge

#B654977 Original Border Maker System

#624387 Circle Custom Cutting System Patterns

#634368 Red Custom Cutting System Blade Cartridge

#634380 Blue Custom Cutting System Blade Cartridge

#634369 Green Custom Cutting System Blade Cartridge

#657144 13x13 Custom Cutting System Mat

OPTIONAL ADD-ONS

#660728 Serene Waters Stickers

#660726 Serene Waters Embellishments

#660724 Serene Waters Vellum Papers (x1)

#655776 Vellum Tape Runner Refill

#655669 Black Dual-Tip Pen

#642045 Foam Squares

PHOTO SIZES

(4) 3-3/4" x 5-3/4"

 $(2) 4'' \times 3''$

(3) 3" x 3"